		Question Pap	oer Code: 93302		
B.E./B.Tech. DEGREE EXAMINATION, NOV 2022					
Third Semester					
Electrical and Electronics Engineering					
19UEE302 – ELECTRIC CIRCUIT ANALYSIS					
		(Regulat	ion 2019)		
Duration: Three hours Answer AL			Maxim L Questions	um: 100 Mar	ks
		PART A - (10	x 1 = 10 Marks)		
1.	The form factor of sinusoidal wave form is			(CO1- App
	(a) 1.414	(b) 1.11	(c) 1	(d) 0	
2.	In maximum power to	ransfer theorem, sourc	e resistance must be		CO2- U
	(a) greater the source	resistance	(b) equal to zero		
	(c) equal to load resistance		(d) equal to internal resistance		
3.	As $X_L = X_C$ in a series resonance circuit, the impedance is				CO3- U
	(a) Purely capacitive		(b) Purely inductive		
	(c) Purely resistive		(d) Capacitive and inductive		
4.	In a series resonance circuit, series resonance occurs when?				CO3- U
	(a) $X_L = 1$	$(b)X_{C} = 1$	$(c)X_L = X_C$	(d) $X_L = -2$	X_{C}
5.	Time constant of RC series circuit is				CO4- U
	(a) 2L/R	(b)RC	(c)L/R	(d) R/L	
6.	What is the time constant of RL circuit with $R = 10 \Omega$ and $L = 20 \text{ mH}$?			i?	CO1- U
	(a) 2ms	(b) 4ms	(c) 6ms	(d) 8ms	
7.	For a star connected t	hree phase AC circuit	; 		CO5- U
	(a) $V_L = V_{ph}$	$(b)V_L = \sqrt{3}V_{ph}$	$(c)V_L = \frac{V_{ph}}{\sqrt{3}}$	(d) $V_L = 0$	

Reg. No.:

For a delta connected three phase AC circuit ——

(a)
$$I_L = I_{ph}$$

(b)
$$I_L = \sqrt{3}I_{ph}$$
 (c) $I_L = \frac{I_{ph}}{\sqrt{2}}$

(c)
$$I_L = \frac{I_{ph}}{\sqrt{3}}$$

$$(\mathbf{d})I_L=0$$

9. For a two port network, the condition of symmetry in terms of Y - Parameter is CO6- U

(a)
$$Y_{12} = Y_{21}$$

(b)
$$Y_{11} = Y_{22}$$

(b)
$$Y_{11} = Y_{22}$$
 (c) $Y_{12} = Y_{11}$

$$(d)Y_{21} = Y_{22}$$

10. For a two port network, the condition of reciprocity in terms of Y -CO6- U Parameter is

(a)
$$Y_{12} = Y_{21}$$

(b)
$$Y_{11} = Y_{22}$$

(b)
$$Y_{11} = Y_{22}$$
 (c) $Y_{12} = Y_{11}$

$$(d)Y_{21} = Y_{22}$$

$$PART - B$$
 (5 x 2= 10Marks)

11. State Super Position Theorem.

CO2-U

Compare series resonance and parallel resonance.

CO₃- U

13. Sketch the transient response curve for a series RL circuit.

- CO4-U
- When a three phase supply system is called balanced supply system? 14.
- CO5-U

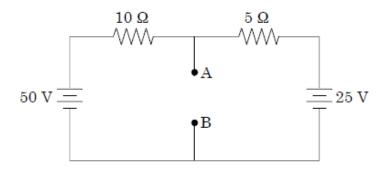
15. Give an example of two port network.

CO6- U

16. (a) A 22 nF capacitor, and a 3.9 k Ω resistor, are connected in series CO1-App (16)40V, 1 kHz supply. Determine, (a) the circuit current, across a (b) the circuit phase angle (c) power factor and (d) the power dissipated

Or

Determine the Norton equivalent circuit across AB for the CO2-App (b) (16)given circuit shown in fig.



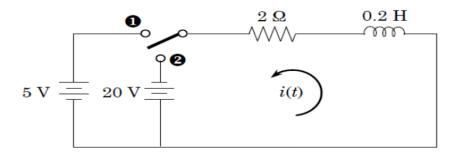
- 17. (a) (i) A series RLC circuit has $R = 5\Omega$, L = 40 mH and C = CO3-App (16) $1 \mu \text{F.Calculate}$ resonant frequency, Quality factor of the circuit, half power frequency fi and f_2 and separation between half power frequencies.
 - (ii) Derive an expression for resonance frequency of given series resonance circuit.

Or

- (b) A coil having an inductance of 100 mH is magnetically coupled CO3-App to another coilhaving an inductance of 900 mH. The coefficient of coupling between the coilsis 0.45. Calculate the equivalent inductance if the two coils are connected in
 - (a) Series aiding
 - (b) Series opposing
 - (c) Parallel aiding
 - (d) Parallel opposing
- 18. (a) A series RC circuit is excited by a DC voltage source of CO4-Ana (16) magnitude. Derive the suitable expression for the current and respective charging and discharging voltage profile. Also find the voltage drop across the resistance and capacitance during transient period.

Or

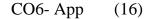
(b) In the series RL circuit shown in Fig, the switch is closed on CO2-App (16) position 1 at t=0. At t=100ms, the switch is moved to position 2. Find i(t) and analyze the transient response.

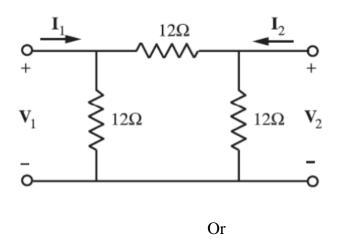


19. (a) A 3-phase, 400 V supply is given to balanced star connected load CO5-E of impedance(8+j6) Ω in each branch. Determine line current, power factor and total power.

Or

- (b) Prove that three phase power and power factor measurement by CO5-E Two wattmeter method with neat circuit diagram.
- 20. (a) Find Z parameters of the circuit.





(b) Find Y parameters of the circuit.

CO6- App (16)

