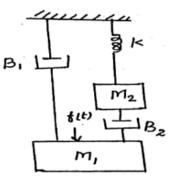
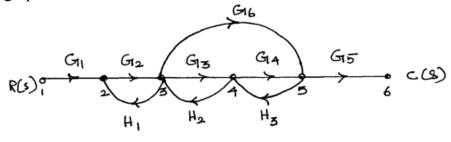
	Reg. No.:	
Question PaperCode:95B03		
B.E./ B.Tech. DEGREE EXAMINATION, NOV 2022		
Fifth Semester		
Biomedical Engineering		
19UBM503–BIO CONTROL SYSTEM		
(Regulations 2019)		
Duration: Three hours Maximum:10		00 Marks
Answer ALL Questions		
PARTA-(10 x2=20Marks)		
1.	Define transfer function.	CO1-U
2.	Compare open loop and closed loop system.	CO1-U
3.	Define maximum peak overshoot.	CO1-U
4.	State any two limitations of Routh stability criterion.	CO1-U
5.	Define Gain margin and phase margin.	CO1-U
6.	State Nyquist stability criterion.	CO1-U
7.	List the advantages of state space approach.	CO1-U
8.	Write the homogeneous and non-homogeneous state equation.	CO1-U
9.	What is the need of physiological modeling?	CO1-U
10.	Diagrammatically represents series & parallel combinations of resistance & compliance property in mechanical system.	CO1-U

PART-B(5X 16=80Marks)

11. (a) (i) Draw the force-voltage analogy and force current analogy for CO2-App (8) themechanical system shown in figure.

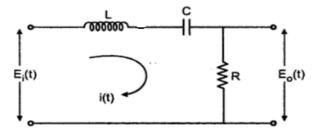


(ii) Determine the overall gain of the system whose signal flow CO2-App (8) graph is as shown.

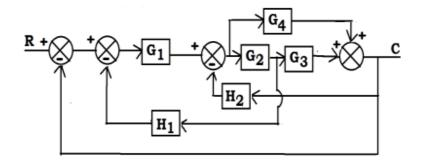




(b) (i) Examine the given electrical network and deduce the transfe CO2-App (8) function.



(ii) Draw the signal flow graph and find C/R for the system shown CO2-App (8) in fig.



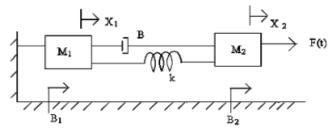
- 12 (a) (i) A second order system is given by $\frac{C(s)}{R(s)} = \frac{25}{s^2+6s+25}$. Find all CO1-U (8) the time domain coefficients.
 - (ii) Using Routh Hurwitz criterion determine the stability of CO3-Ana (8) asystem representing the characteristic equations⁶ + s^5 + $3s^4 + 3s^3 + 3s^2 + 2s + 1 = 0$ and comment onlocation of the roots of the characteristic equation.

- (b) (i) Explain briefly about the steps to be followed to construct aroot CO1-U (8) locus plot of a given transfer function.
 - (ii) A unity feedback system has the forward transfer function CO3-Ana (8) $G(s) = \frac{K_1(2s+1)}{s(5s+1)(1+s)^2}$ The input r(t) = 1 + 6t is applied to the system. Determine the minimum value of K_1 if the steady state error is to be less than 0.1.
- 13 (a) The open loop transfer function of a unity feedback system is given CO4-E (16) by $G(s) = \frac{80}{s(s+2)(s+20)}$. Draw the Bode plot and find the gain margin, phase margin, gain cross over frequency and phase cross over frequency.

Or

(b) Draw the Nyquist plot and comment on the range of K for stability CO4-E (16) of the system with $G(s)H(s) = \frac{K}{s(1+s)(1+2s)(1+3s)}$.

14 (a) (i) Obtain the state model of the mechanical system shown in fig. CO5-App (8)



- (ii) Obtain the solution of state equation for the following state CO5-App (8) space model. $\dot{X} = \begin{bmatrix} -1 & 2 \\ 1 & 1 \end{bmatrix} X + \begin{bmatrix} 1 \\ 1 \end{bmatrix} U(t)$; Subjected to the initial conditions $X(0) = \begin{bmatrix} 1 \\ 1 \end{bmatrix}$.
- (b) (i) A system is represented by the state equation = AX+BU; Y=CX CO5-App (8) where

$$A = \begin{bmatrix} 0 & 1 & 0 \\ 0 & -1 & 1 \\ 0 & -1 & -10 \end{bmatrix}, B = \begin{bmatrix} 0 \\ 0 \\ 10 \end{bmatrix} \text{ and } C = \begin{bmatrix} 1 & 0 & 0 \end{bmatrix}. \text{ Determine}$$

the transfer function of the system.

(ii) Test the controllability and observability of the system with CO5-App (8) state equation.

$$\dot{X} = \begin{bmatrix} 0 & 1 & 0 \\ -2 & -3 & 0 \\ 0 & 2 & -3 \end{bmatrix} \begin{bmatrix} x_1 \\ x_2 \\ x_3 \end{bmatrix} + \begin{bmatrix} 0 \\ 2 \\ 0 \end{bmatrix} \mathbf{u} ; \quad \mathbf{Y} = \begin{bmatrix} 1 & 0 & 0 \end{bmatrix} \begin{bmatrix} x_1 \\ x_2 \\ x_3 \end{bmatrix}$$

- 15 (a) (i) Explain with suitable examples the need for modeling in CO1-U (8) physiological system.
 - (ii) Analyze the various properties of generalized biological CO1-U (8) system and explain how to create models with combinations of system elements.

Or

- (b) (i) With a neat diagram explain the linear model of any one CO1-U (8) physiological system.
 - (ii) Differentiate physiological control system with an engineering CO1-U (8) control system.